(Delphi) Unable to install QSS — This advertised application will not be installed because it might be unsafe

[Version 1.0]

Jason

07/12/2018



QNE TIPS

Product: QNE Optimum Version: 1.00

Doc No :1 Page No: 1 of 3

REV. No	Nature of Change	Prepared By	Prepared Date	Reviewed & Approved by
1.0	Create	Jason	07/12/2018	

Amendment Record



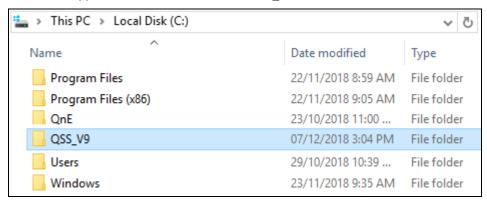
QNE TIPS			
Product : QNE Optimum	Version: 1.00		
Doc No : 1	Page No: 2 of 3		

SCENARIO

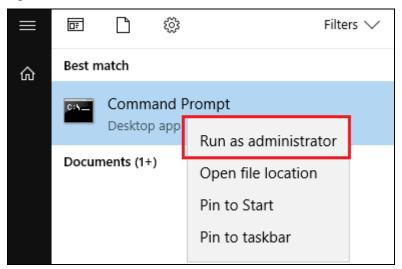
Installing QSS version 9 prompted 'This advertised application will not be installed because it might be unsafe. Contact your administrator to change the installation user interface option of the package to basic.'

SOLUTION

- Click on below link to download QSS version 9 installation files: https://drive.google.com/open?id=1eyU39ZyVUVmx8UTPOnQQoJTCZjQYEM5E
- 2. Copy download QSS_V9.zip zipped file to C Drive
- 3. Extract the zipped files then a folder named 'QSS_V9' will be create in C:\



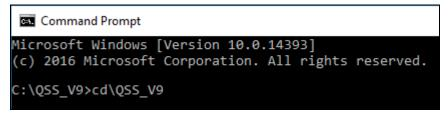
- 4. Click Windows / Start button > search for CMD
- 5. Right-click and run as administrator





QNE TIPS	
Product : QNE Optimum	Version: 1.00
Doc No : 1	Page No: 3 of 3

- 6. Type in below command (case sensitive) and press ENTER
 - cd\QSS_V9



- 7. Type in below command (case sensitive) and press ENTER
 - msiexec.exe /i QNELSsetup.msi /qb

```
Select Command Prompt

Microsoft Windows [Version 10.0.14393]

(c) 2016 Microsoft Corporation. All rights reserved.

C:\QSS_V9>cd\QSS_V9

C:\QSS_V9>msiexec.exe /i QNELSsetup.msi /qb
```

- 8. An installation progress bar will appear and auto closed after installation completed
- 9. Now QSS version 9 (QSS Panel) is installed and ready to use.